
STEP 1:

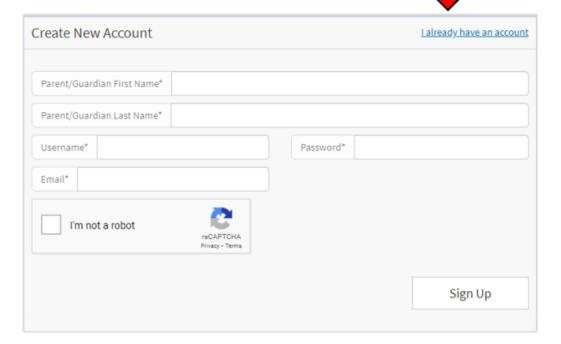
How to Register



STEP 2:

- If your student is an incoming freshman or this is their first time playing a sport you will need to "Create New Account"
- If you already have an account click "I already have an account"

Sign Up



*** If you forget your password DO NOT try to create a new account.

Email mpeters@lps.k12.co.us to reset your password. ***

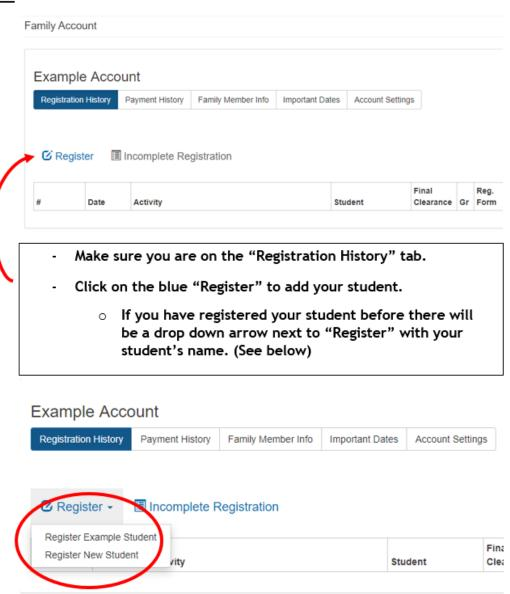
- If you see this message please make sure to confirm your email address!

Thank You For Signing Up!

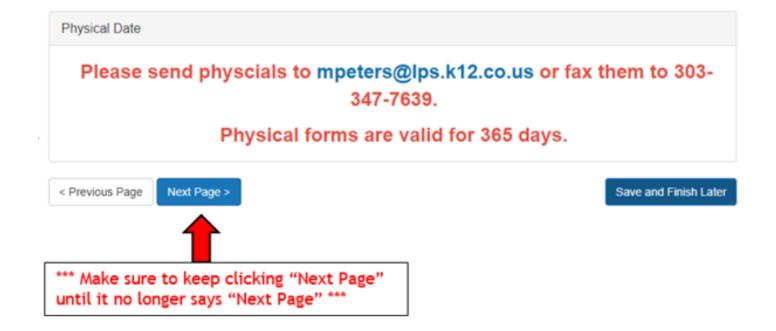
Before we can activate your account, we need to confirm your email address.

Please login to your email account and look for the email from us with subject line "Confirm Your Activity Registration Account". Click the link inside the email to activate your account. If you have not received an email within a few minutes, please check your spam or junk folder.

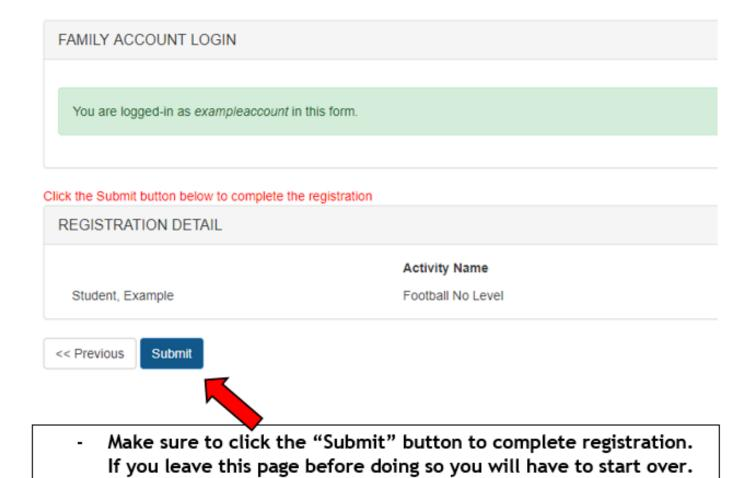
STEP 3:



STEP 4:



<u>STEP 5:</u>



STEP 6:

Paying Athletic Registration Fee

PS Athletic Fees:

\$175 per sport/athlete; \$350 maximum per athlete/per year; \$700 maximum per family/ per year.

LPS Athletic fee of is due AFTER the final rosters are made and it appears on the student's Infinite Campus account. Athletes who quit the sport after the first contest, become academically ineligible or are suspended from participation for disciplinary reasons are not eligible for a refund.

To pay by credit card: Credit card payments can only be done online (through Infinite Campus using RevTrak) after the Athletic Fee is posted to your Student's IC account.

To pay by check: Checks may be mailed or hand-delivered to the Bookkeeper at Heritage High School. Make all checks payable to HHS. DO NOT give the Athletic Fee payment to the coaches

REGISTRATION COMPLETE

Activity Name

Student, Example

Football No Level

*** IMPORTANT: Athletic fees are not posted to the student's IC account until the final rosters are made approximately 1-2 weeks after first day of season.***